Views of Parents About the Use of Neonatal Real World Data for Research Purposes

¹Nicole Thiele, ¹Johanna Walz, ²Mark A. Turner ¹European Foundation for the Care of Newborn Infants, ²University of Liverpool

Introduction

Parents are central to research. Real World Data (RWD) is increasingly used for research purposes but there is a lack of data about parental views on the use of data collected in routine practice for research purposes. Accordingly, we aimed to explore parents' knowledge and awareness of, interest in contributing to, and willingness to learn about, real world data.

Methods

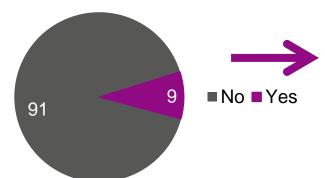
We conducted an online survey among parent communities by asking family organizations to circulate a link to the survey among their contacts in March 2018. All participation was anonymised. There were 328 respondents from 4 regions: Africa, Australia/ New Zealand, Northern America, Europe. 100% of respondents were parents.

Results

Knowledge of Real World Data (RWD) / Real World Evidence (RWE) Among Parents:

Have You Heard of RWD/RWE? [%]

Understanding of RWD/RWE:

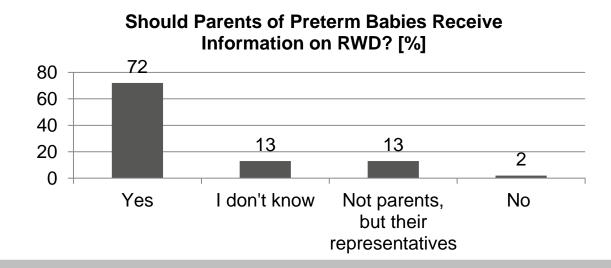


- Participation in follow-up phases of trials
- Participation in studies on follow-up
- Qualitative studies
- Data is already generated through visits to doctors' offices or hospitals

Discussion

This preliminary survey indicates that the use of real-world data in research is likely to be acceptable to the majority family members and suggests areas that need attention to make the most of family interest in realworld data.

Interest of Parents to Learn More About RWD/RWE:

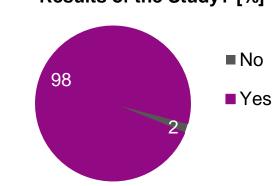


Wish to Know the Purpose of the Study and to Get **Results After Participation in Study:**





Results of the Study? [%]



Interest of Parents to Participate in Real World Studies:

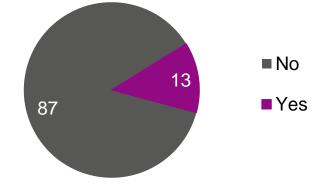




Reasons for Declining:

- Participation in too many trials already;
 - More clarity and clear guidelines for use of data

Would You Be Willing to Provide Your Child's Data for a Longer Time*? [%]



*3 years or more

Preferred means of data collection (ranked from 6,preferred, to 1, not preferred)

Mean of data collection	Score
Insurance claims (billing)	5,46
Electronic health records	4,77
Apps / mobile devices	4,73
E-health tracker	4,65
Surveys	4,59

Mean of data collection	Score
Patient registries or databases	4,35
By visits to the doctor's office	4,06
By visit to a hospital emergency room	4,02

Ackowledgements

We are grateful to Critical Path Institute -INC and supporting parent organisations for their help with the design and distribution of the survey.

Contact details: nicole.thiele@efcni.org © EFCNI 10/2018

